



# The academic year 2024-2025

#### Autumn 2024

- Period 1: week 36-43, 2 September 25 October
- Period 2 week 44-51, 28 October 20 December

#### Spring 2025

- Period 3 week 2-11, 6 January 14 March
- Period 4 week 12-21, 17 March 23 May





## Registering for courses

- When you have registered with us we can mark you as present.
   Only after this you can sign up to courses in Peppi (this might need overnight reload).
- You will find the courses in the Study Guide
   studiehandboken.abo.fi
- And register to courses in Peppi student.abo.fi




#### REMEMBER!

## You should only enroll to courses in peppi that are on your <u>SIGNED</u> Learning Agreement



#### Plan your studies!



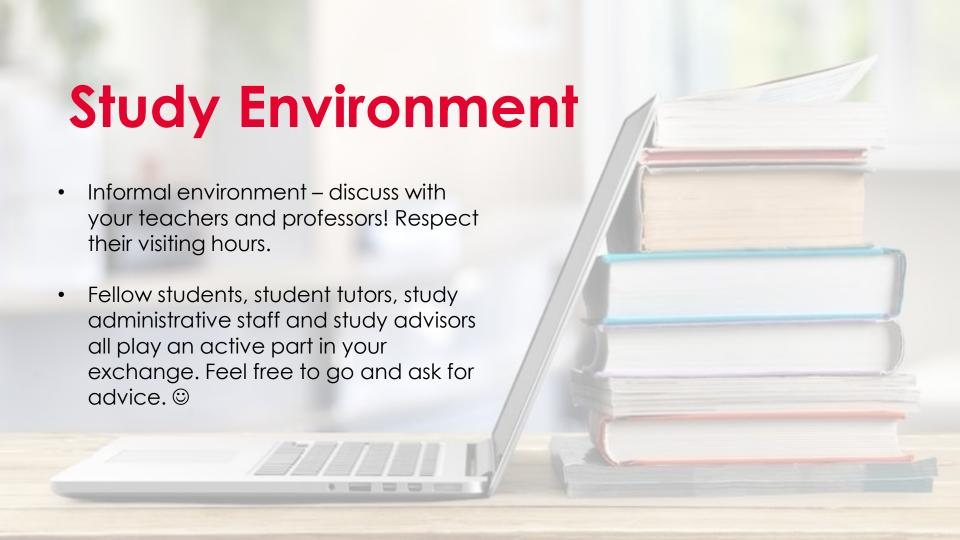
- Studiehandboken.abo.fi or <u>https://studiehandboken.abo.fi/en/courses-for-exchange-students/18105</u>
- Teachers' contact details are available on the university's website by typing their name in the search field.
- You can also find other important information about courses such as the teacher, the start date and time, number of credits, course code (helpful when searching in peppi) in the study handbook.

## 3 tips for planning your studies



- 1. Make sure you know what you need to do, when it needs to be done and when you plan on doing it.
- 2. Divide larger assignments into smaller, manageable tasks
- 3. When you do study: stay focused and active, take breaks regularly





#### Exams

A course examination can consist of one or more parts:

- Written examination
- Essay
- Other course work (presentation)
- Compulsory attendance
- "Active" attendance.

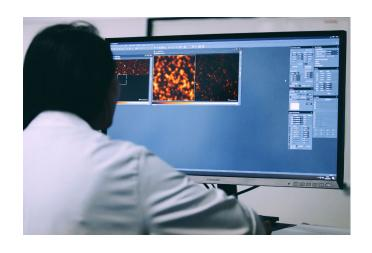




#### Exams

No set examination periods, but instead:

- Last day of the course = examination
- Specific examination day
- General examination day
- Home examination
- Electronic examination/e-exam
- "On-going" examination



Register according to the instructions from your teacher.

If you have any special needs or need to use special equipment this must also be agreed at least <u>8 days prior</u> to the examination and communicated to the relevant persons.



#### What if i fail?

- Usually, students get two possibilities to retake the examination.
- This is not a subjective right! Please see the examination schedule for your course/ ask your teacher.
- Note that in order to take an examination you must be registered as present.

#### Study rights!

- All course work must be finished by the end of your semester.
- If you are unsure about anything concerning the examination, (rules, form of examination etc.) please discuss with your teacher or other staff well in advance of the examination.



#### **Examination Rules**





- Arrive on time! Students arriving more than 15 minutes late are not allowed to take part in the examination.
- Write your name and student number on every document/paper you hand in at the examination.
- If you are allowed to use special equipment or dictionaries, this will be indicated on the examination paper (remember to agree about this with your teacher).
- You may not leave the examination until 30 minutes after the examination has started.



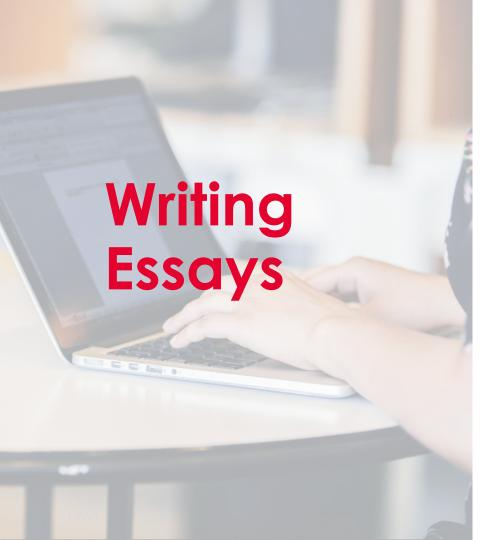


- A short visit to the toilet is allowed after the examination has begun. You should always ask the supervisor for permission.
- The examination must be handed in to the supervisor at the latest when he/she announces that the examination is over.
- A students should be able to present proof of identity when handing in the examination paper.
- Please ask the supervisor for advice if you are unsure of the rules!





- All communication between students during the examination is forbidden.
- Mobile phones and equivalent electronic equipment must be turned off and should be placed in a given place near the entrance of the examination room.
- You can start answering your exam when all examinees have received their exam.
- Examinees must be seated according to instructions by the person supervising the examination, preferably so that students taking the same examination do not sit next to each other.
- Make sure that everyone has the peace and quiet required for writing an examination.





- At Åbo Akademi University many subjects use essays and reports as a form of examination.
- Present your own conclusions in relation to what you have read, listened to, and discussed.
- Writing an essay consists of working out what you think about a specific subject.
- Essays are individual work, and they should not be copied from other students or from the Internet
- Essays should always have references to works consulted and/or quoted, with a bibliography at the end.



#### It is against the university regulations to plagiarize. Plagiarism is considered as serious as cheating in an examination.

#### Åbo Akademi University has procedures for handling cases of Plagiarism in undergraduate studies. A confirmed case of plagiarism can lead to a warning or in serious cases even suspension from the university for a specified time.

#### Plagiarism

DO NOT CHEAT OR PRESENT OTHER'S TEXTS OR IDEAS AS YOUR OWN!!



#### Plagiarism

DO NOT CHEAT OR PRESENT OTHER'S TEXTS OR IDEAS AS YOUR OWN!!

- Plagiarism is the most common form of cheating and most students who are caught cheating have plagiarized.
   Usually, they have copied parts of or entire reports from the Internet or <u>Chat</u> <u>GBT</u>. This form of plagiarism is very easy to detect.
- Please ask the teacher for advice if you are unsure of the rules!
- Åbo Akademi University uses software for detecting plagiarism in essays.

3.1,2025





- Suspicions of academic misconduct are always investigated!
- The student will be heard by the head of department. The student has the right to have a student representative with them during the hearing.
- If the student is found to have cheated, a written report from the hearing is sent to the **Rector for disciplinary actions**.
- Copies of the warning are sent to the student's home university's Rector, Dean and international programs coordinator.
- Your home university decides on further legal consequences.
- Cheating or plagiarizing during an exchange period is not only a question of breaking rules, but it also means breaking a confidence which affects your home university's reputation.





- Posted in Peppi
- Failed courses are not listed on your transcript of records.
- Do not ask teachers for separate certificates!

## Transcript of records

- Not sent to you automatically You need to order them!
- You will be sent a link at the end of your exchange studies.
- Please note that this can take up to 2 months.
- We will send a digital copy to you and your home university coordinator.
- Please note that any additional transcripts
  are subject to a fee, currently 35 euros per
  transcript (so please hold on to your original
  certificate!).







- 1 credit (studiepoäng/opintopiste) is equivalent to 1 ECTS
- The grading system at Åbo Akademi University corresponds to the ECTS-system (European Credit Transfer System)
  - 5 excellent A
  - 4 very good B
  - 3 good C
  - 2 satisfactory D
  - 1 sufficient E
- Some courses are graded on a pass/fail basis.
- Percentages of completion are not listed in the transcript, nor are comparisions to the other students!



## The beautiful thing about learning is nobody can take it away from you.

B. B. KING